2023 Journal Performance Data for: Mehran University Research Journal of Engineering and Technology

Open Access since 2011

ISSN 0254-7821

EISSN 2413-7219

JCR ABBREVIATION MEHRAN UNIV RES J EN ISO ABBREVIATION Mebran Univ. Res. J. Fi

Mehran Univ. Res. J. Eng. Technol.

Journal Information

EDITION

Emerging Sources Citation Index (ESCI)

LANGUAGES

English

CATEGORY

ENGINEERING, MULTIDISCIPLINARY

REGION

PAKISTAN

1ST ELECTRONIC JCR YEAR 2020

Publisher Information

PUBLISHER

MEHRAN UNIV ENGINEERING & TECHNOLOGY ADDRESS

C/O MS MUMTAZ S MEMON, LIBRARIAN, JAMSHORO 00000, PAKISTAN PUBLICATION FREQUENCY

4 issues/year

Journal's Performance

Journal Impact Factor

The Journal Impact Factor (JIF) is a journal-level metric calculated from data indexed in the Web of Science Core Collection. It should be used with careful attention to the many factors that influence citation rates, such as the volume of publication and citations characteristics of the subject area and type of journal. The Journal Impact Factor can complement expert opinion and informed peer review. In the case of academic evaluation for tenure, it is inappropriate to use a journal-level metric as a proxy measure for individual researchers, institutions, or articles. Learn more

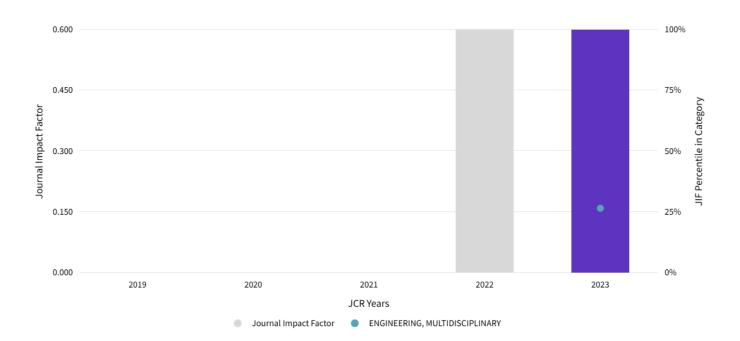
2023 JOURNAL IMPACT FACTOR

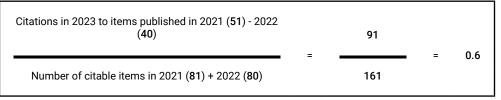
2023 JOURNAL IMPACT FACTOR WITHOUT SELF CITATIONS

0.6



Journal Impact Factor Trend 2023





Journal Impact Factor without self cites is calculated using the following metrics

Citations in 2023 to items published in 2021 (51) + 2022 (40) - Self Citations in 2023 to items published in 2021 (4) + 2022 (4)	_	91 - 8	. =	0.5
Number of citable items in 2021 (81) + 2022 (80)		161		0.0

Journal Impact Factor Contributing Items

Citab	le	ltems	(161)
oncas			(

TITLE	CITATION COUNT
Prediction of Insurance Fraud Detection using Machine Learning Algorithms Authors: Rukhsar, Laiqa;Bangyal, Waqas Haider;Nisar, Kashif;Nisar, Sana Volume: 41 Accession number: WOS:000737264200001 Document Type: Article	6 ම
Resume Classification System using Natural Language Processing and Machine Learning Techniques Authors: Ali, Irfan;Mughal, Nimra;Khand, Zahid Hussain;Ahmed, Javed;Mujtaba, Ghulam Volume: 41 Accession number: WOS:000737282900001 Document Type: Article	5 ම
Adapted flower pollination algorithm for a standalone solar photovoltaic system Authors: Awan, Muhammad Mateen Afzal;Awan, Mehmoona Javed Volume: 41 Accession number: WOS:001131571200012 Document Type: Article	4 ම
Zernike Moments Based Handwritten Pashto Character Recognition Using Linear Discriminant Analysis Authors: Jehangir, Sardar;Khan, Sohail;Khan, Sulaiman;Nazir, Shah;Hussain, Anwar Volume: 40 Accession number: WOS:000608579900006 Document Type: Article	4 3
Effect of Climatic Conditions on Treatment Efficiency of Wastewater Stabilization Ponds at Chokera, Faisalabad Authors: Ali, Hafiz Qasim;Farooq, Amir;Ahmad, Muzaffar;Ahmed, Mohammad Laeeque;Akhtarl, Muhammad Volume: 40 Accession number: WOS:000608579900019 Document Type: Article	3 ම

Showing 1-5 rows of 161 total (use export in the relevant section to download the full table)

Journal Impact Factor Contributing Items

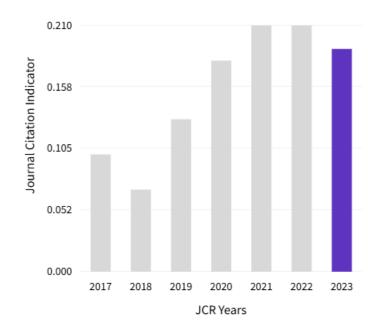
Citing Sources (65)	
SOURCE NAME	COUNT
MEHRAN UNIVERSITY RESEARCH JOURNAL OF ENGINEERING AND TECHNOLOGY	8
SUSTAINABILITY	8
SENSORS	4
IEEE ACCESS	3
ANALOG INTEGRATED CIRCUITS AND SIGNAL PROCESSING	2
APPLIED SCIENCES-BASEL	2
CASE STUDIES IN CONSTRUCTION MATERIALS	2
CONSTRUCTION AND BUILDING MATERIALS	2
ENERGIES	2
ENVIRONMENTAL SCIENCE AND POLLUTION RESEARCH	2
FRONTIERS IN BIG DATA	2
2023 EIGHTH INTERNATIONAL CONFERENCE ON MOBILE AND SECURE SERVICES, MOBISECSERV	1
AATCC JOURNAL OF RESEARCH	1
ACM TRANSACTIONS ON ASIAN AND LOW-RESOURCE LANGUAGE INFORMATION PROCESSING	1
ACS OMEGA	1
ADVANCES IN CIVIL AND ARCHITECTURAL ENGINEERING	1
ADVANCES IN METEOROLOGY	1
AGRONOMY-BASEL	1
APPLIED ACOUSTICS	1
ARABIAN JOURNAL FOR SCIENCE AND ENGINEERING	1
Showing 1-20 rows of 65 total (use export in the relevant section to download the full table)	

Journal Citation Reports ™

Journal Citation Indicator (JCI)

0.19

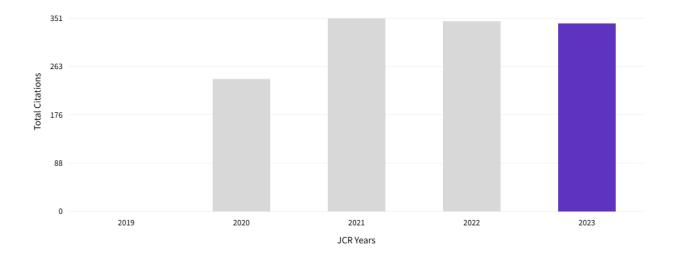
The Journal Citation Indicator (JCI) is the average Category Normalized Citation Impact (CNCI) of citable items (articles & reviews) published by a journal over a recent three year period. The average JCI in a category is 1. Journals with a JCI of 1.5 have 50% more citation impact than the average in that category. It may be used alongside other metrics to help you evaluate journals. Learn more



Total Citations

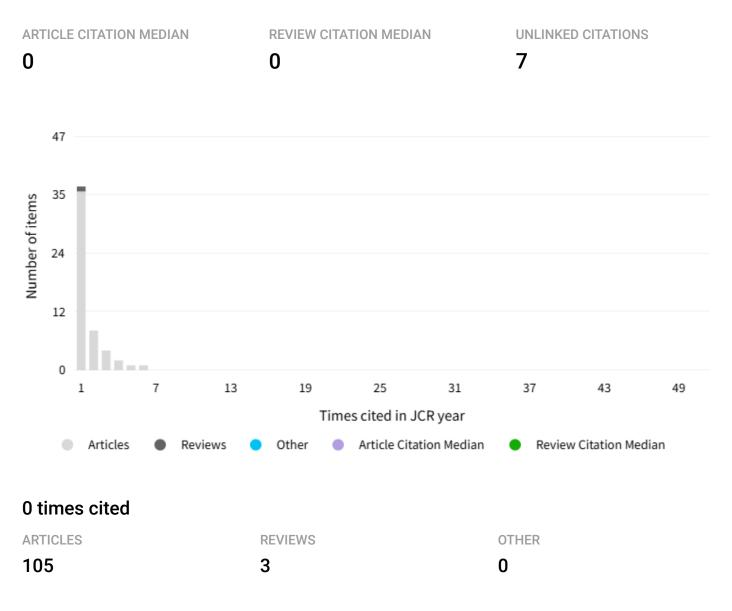
342

The total number of times that a journal has been cited by all journals included in the database in the JCR year. Citations to journals listed in JCR are compiled annually from the JCR years combined database, regardless of which JCR edition lists the journal.



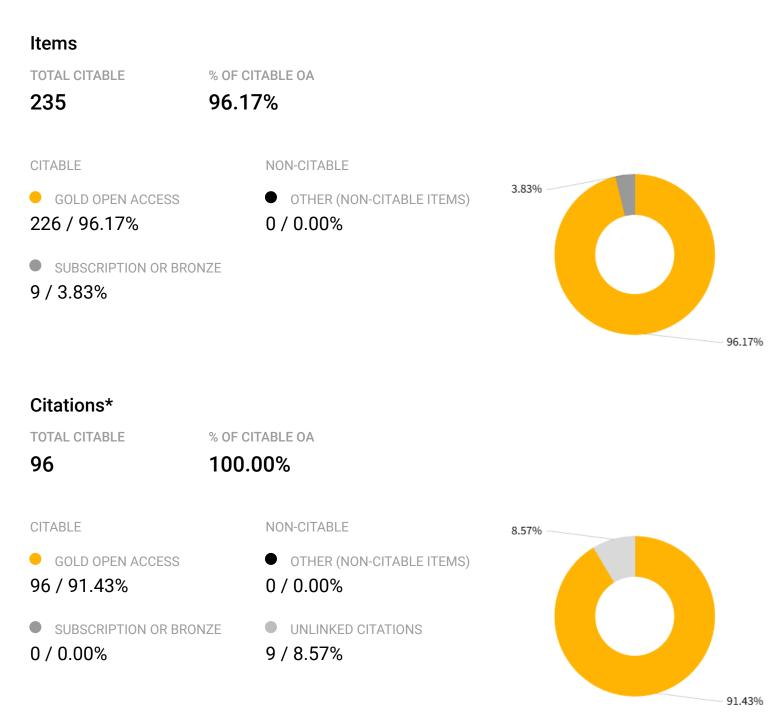
Citation Distribution

The Citation Distribution shows the frequency with which items published in the year or two years prior were cited in the JCR data year (i.e., the component of the calculation of the JIF). The graph has similar functionality as the JIF Trend graph, including hover-over data descriptions for each data point, and an interactive legend where each data element's legend can be used as a toggle. You can view Articles, Reviews, or Non-Citable (other) items to the JIF numerator. Learn more



Open Access (OA)

The data included in this tile summarizes the items published in the journal in the JCR data year and in the previous two years. This three-year set of published items is used to provide descriptive analysis of the content and community of the journal.Learn more



* Citations in 2023 to items published in (2021-2023)

Rank by Journal Impact factor

Journals within a category are sorted in descending order by Journal Impact Factor (JIF) resulting in the Category Ranking below. A separate rank is shown for each category in which the journal is listed in JCR. Beginning in 2023, ranks are calculated by category. Learn more

CATEGORY

ENGINEERING, MULTIDISCIPLINARY

132/179

JCR YEAR	JIF RANK	QUART ILE	JIF PER	CENTILE
2023	132/179	Q3	26.5	

Rank by Journal Citation Indicator (JCI)

Journals within a category are sorted in descending order by Journal Citation Indicator (JCI) resulting in the Category Ranking below. A separate rank is shown for each category in which the journal is listed in JCR. Data for the most recent year is presented at the top of the list, with other years shown in reverse chronological order.Learn more

CATEGORY

ENGINEERING, MULTIDISCIPLINARY

132/180

JCR YEAR	JCI RANK	QUART ILE	JCI PERCENTILE
2023	132/180	Q3	26.94
2022	123/178	Q3	31.18
2021	126/175	Q3	28.29
2020	126/170	Q3	26.18
2019	135/169	Q4	20.41
2018	149/168	Q4	11.61
2017	137/168	Q4	18.75

Citation network

Cited Half-life

4.4 years

The Cited Half-Life is the median age of the items in this journal that were cited in the JCR year. Half of a journal's cited items were published more recently than the cited half-life.

TOTAL	LNUMBI	ER OF CIT	ES	Ν	ON-SELF	CITATIONS	SELF CIT	ATIONS	
342				3	20		22		
							# OF CITES FROM 2023	CUMULATIVE %	# OF CITING SOURCES
							342 citations	100.00%	211 sources
202	23						14 citations	4.09%	13 sources
202	22						40 citations	15.79%	29 sources
202	21						51 citations	30.70%	43 sources
202	20						48 citations	44.74%	43 sources
201 (ears	19						41 citations	56.73%	39 sources
Cited Years	18						43 citations	69.30%	35 sources
201	17						40 citations	80.99%	32 sources
201	16						10 citations	83.92%	9 sources
201	15						12 citations	87.43%	12 sources
201	14						4 citations	88.60%	4 sources
	0	10	20	30 Number of Cit	40 Tes	50	Previous years: 39 citations		
	on colf citat			real from the it					

Non-self citations: citations to the journal from the items in other sources

Citations to items in the journal from items in the same journal

Citations used to calculate the Impact Factor

Citing titles in all years

	SOURCE NAME	COUNT
	All Others	166
1	Mehran University Research Journal of Engineering and Technology	22
2	Sustainability	15
3	Applied Sciences-Basel	7
4	ANALOG INTEGRATED CIRCUITS AND SIGNAL PROCESSING	6
5	Construction and Building Materials	6
6	IEEE Access	6
7	SENSORS	6
8	Energies	5
9	Heliyon	5
10	MULTIMEDIA TOOLS AND APPLICATIONS	5
11	Ocean Engineering	5
12	Water	5
13	Biomass Conversion and Biorefinery	4
14	Case Studies in Construction Materials	4
15	Education and Information Technologies	4
16	Journal of Composites Science	4
17	Civil Engineering Journal-Tehran	3
18	CMC-Computers Materials & Continua	3
19	ELECTRICAL ENGINEERING	3
20	ENVIRONMENTAL SCIENCE AND POLLUTION RESEARCH	3

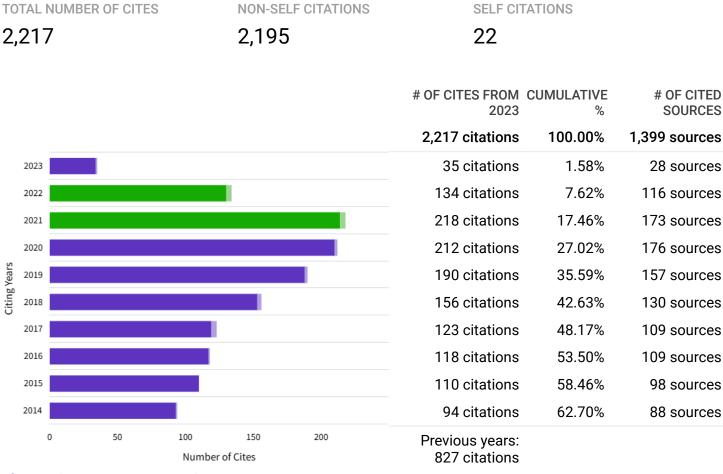
Showing 1 - 20 rows of 44 total (use export in the relevant section to download the full table)

Citing Half-life 7.3 years

TOTAL NUMBER OF CITES

The Citing Half-Life is the median age of items in other publications cited by this journal in the JCR year.

NON-SELF CITATIONS



Non-self citations: citations to the journal from the items in other sources

Citations to items in the journal from items in the same journal

Citations used to calculate the Impact Factor

Cited titles in all years

Mehran University Research Journal of Engineering and Technology

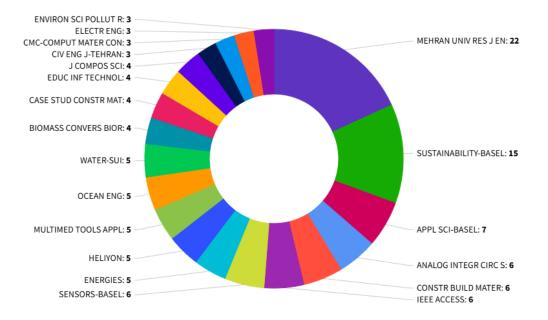
	SOURCE NAME	COUNT
	All Others	1,109
1	IEEE Access	27
2	APPLIED MATHEMATICS AND COMPUTATION	24
3	Mehran University Research Journal of Engineering and Technology	22
4	RENEWABLE & SUSTAINABLE ENERGY REVIEWS	16
5	Sustainability	16
6	Energies	15
7	IEEE Communications Surveys and Tutorials	14
8	COMPOSITES SCIENCE AND TECHNOLOGY	13
9	Construction and Building Materials	12
10	ENERGY CONVERSION AND MANAGEMENT	12
11	Journal of Cleaner Production	12
12	JOURNAL OF COMPOSITE MATERIALS	12
13	COMPOSITES PART A-APPLIED SCIENCE AND MANUFACTURING	10
14	IEEE TRANSACTIONS ON POWER DELIVERY	10
15	Applied Sciences-Basel	9
16	Frontiers in Chemistry	9
17	IEEE TRANSACTIONS ON INTELLIGENT TRANSPORTATION SYSTEMS	9
18	Renewable Energy	9
19	IEEE Internet of Things Journal	8
20	INTERNATIONAL JOURNAL OF ADVANCED MANUFACTURING TECHNOLOGY	8

Showing 1 - 20 rows of 225 total (use export in the relevant section to download the full table)

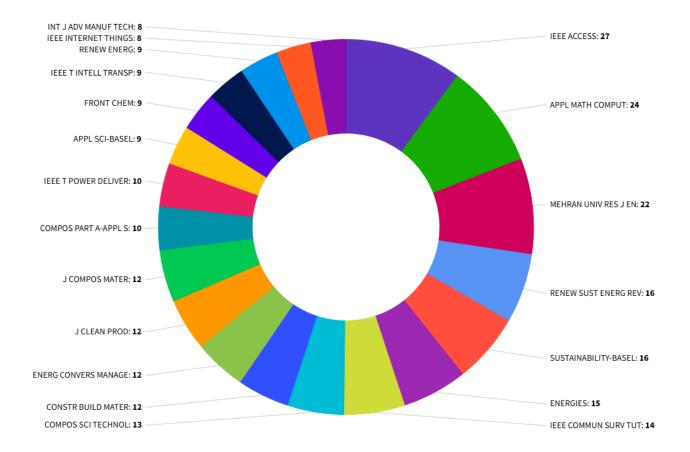
Journal Citation Relationships

Cited Data

Top 20 journals citing MEHRAN UNIV RES J EN by number of citations



Citing Data Top 20 journals cited by MEHRAN UNIV RES J EN by number of citations



Content metrics

Source data

This tile shows the breakdown of document types published by the journal. Citable Items are Articles and Reviews. For the purposes of calculating JIF, a JCR year considers the publications of that journal in the two prior years. Learn more

74 total citable items

	ARTICLES	REVIEWS	COMBINED (C)	OTHER DOCUMENT TYPES (0)	PERCENTAGE
NUMBER IN JCR YEAR 2023 (A)	74	0	74	0	100%
NUMBER OF REFERENCES (B)	2,217	0	2,217	0	100%
RATIO (B/A)	30.0	N/A	30.0	N/A	

Average JIF Percentile

The Average Journal Impact Factor Percentile takes the sum of the JIF Percentile rank for each category under consideration, then calculates the average of those values. Learn more

ALL CATEGORIES AVERAGE

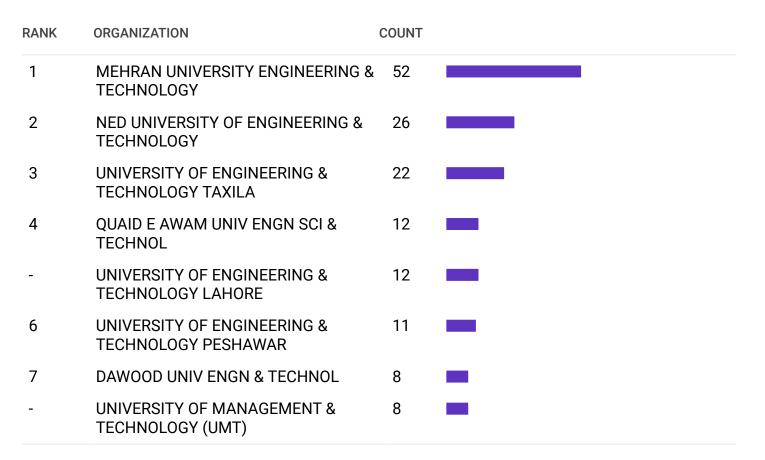
ENGINEERING, MULTIDISCIPLINARY

26.5

26.5

Contributions by Organizations

Organizations that have contributed the most papers to the journal in the most recent three-year period. Learn more



Showing 1 - 8 rows of 220 total (use export in the relevant section to download the full table)

Contributions by country/region

Countries or Regions that have contributed the most papers to the journal in the most recent threeyear period. Learn more

RANK	COUNTRY/REGION	COUNT	
1	Pakistan	211	
2	CHINA MAINLAND	21	
3	India	7	1
-	Saudi Arabia	7	1
5	USA	5	1
6	Canada	4	1
-	Malaysia	4	1
8	Australia	3	I

Journal Citation Reports ™

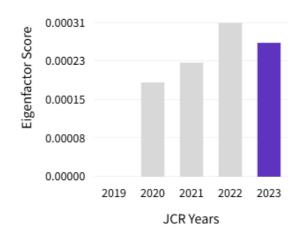
Showing 1 - 8 rows of 26 total (use export in the relevant section to download the full table)

Additional metrics

Eigenfactor score

0.00027

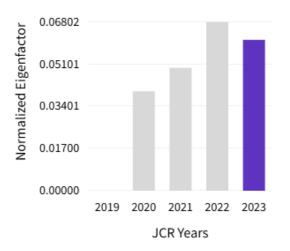
The Eigenfactor Score is a reflection of the density of the network of citations around the journal using 5 years of cited content as cited by the Current Year. It considers both the number of citations and the source of those citations, so that highly cited sources will influence the network more than less cited sources. The Eigenfactor calculation does not include journal self-citations. Learn more



Normalized Eigenfactor

0.06084

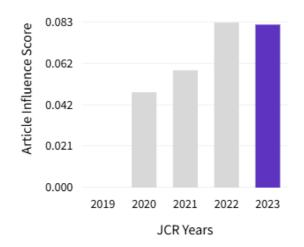
The Normalized Eigenfactor Score is the Eigenfactor score normalized, by rescaling the total number of journals in the JCR each year, so that the average journal has a score of 1. Journals can then be compared and influence measured by their score relative to 1. Learn more



Article influence score

0.082

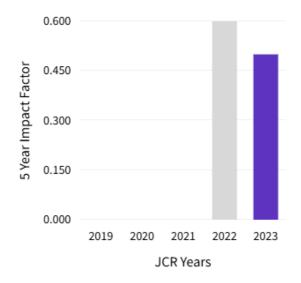
The Article Influence Score normalizes the Eigenfactor Score according to the cumulative size of the cited journal across the prior five years. The mean Article Influence Score for each article is 1.00. A score greater than 1.00 indicates that each article in the journal has above-average influence. Learn more




5 year Impact Factor

0.5

The 5-year Impact Factor is the average number of times articles from the journal published in the past five years have been cited in the JCR year. It is calculated by dividing the number of citations in the JCR year by the total number of articles published in the five previous years.



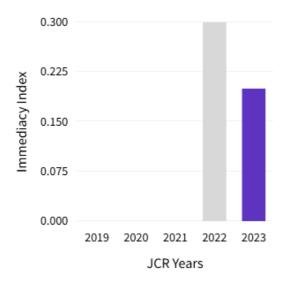
5 year Impact Factor calculation



Immediacy Index

0.2

The Immediacy Index is the count of citations in the current year to the journal that reference content in this same year. Journals that have a consistently high Immediacy Index attract citations rapidly. Learn more



Immediacy Index calculation

